# BQ0107, BQ0207, BQ0307, BQ0407, BQ0507<sup>1)</sup>


# Moving-coil panel instruments, exchangeable scales



# **Q** BQ - MOVING-COIL PANEL INSTRUMENTS

#### **FEATURES:**

- For measurement of DC currents and voltages
- Good read-out survey on larger distance
- Exchangeable dial
- Resistance to mechanical vibrations
- Protective cover for terminals (optional)



Picture 1: Ammeters and voltmeters for d.c. current and voltage BQ0107, BQ0207, BQ0307, BQ0407, BQ0507<sup>1)</sup>

# **APPLICATION**

These instruments are designed for mounting into supervision panels of power distribution or transformer stations where D.C. current and voltage measuring instrument is required.

# **CONSTRUCTION**

The measuring system includes a core magnet, which is insensitive to external fields. The moving-coil is mounted on spring bearings, therefore the measuring system is highly resistive to mechanical shocks and vibrations. The scale graduation is practically linear throughout the whole range.

Special instrument design enables quick replacement of the scale both in case of a new or an already used instrument. This is especially suitable for instruments that are connected to a transducers with standard type current output or to separate shunts with rated voltage drop (e.g. 60 mV).

#### The exchangeable scale has a number of advantages:

- quick and simple adaptation of the instrument to variable user technical requirements
- shorter delivery time
- · allows flexible planning

# Ship's version

Special versions are available for panel mounting into ships. These are mechanically resistant and additionally sealed instruments which comply with the requirements of Lloyd registers. The instrument case is marked by an anchor: **1** and a capital letter L at the end of the type designation. (e.g. BQ0207L)

# **TECHNICAL DATA**

#### **ACCURACY:**

accuracy class

1,5

#### **DESIGN:**

Material of housing: PC uninflammable, according to UL 94 V-0

Enclosure protection:Case IP 52, terminal contacts IP 00 (IP 20 for connection terminals) according to EN 60529: 1989

Operating position Vertical Test voltage 2 kV rms

according to EN 61010-1: 1990

# AMBIENT CONDITIONS JVF (DIN 40 040)

• Climatic conditions:

Standards EN 60051-1: 1995/01

EN 60051-2: 1984 EN 60051-9: 1988

Temperature:

Reference range of operation  $+18 \dots +28^{\circ}$ C Nominal range of operation  $-25 \dots +50^{\circ}$ C Storing  $-40 \dots +70^{\circ}$ C

Humidity up to 80% (without condensing)

<sup>&</sup>lt;sup>1)</sup> For assembly BQ0507 rail mounting according to DIN 46277 and EN 50022. Bezel measures are 45x45 mm. Technical data are the same as for BQ0407.

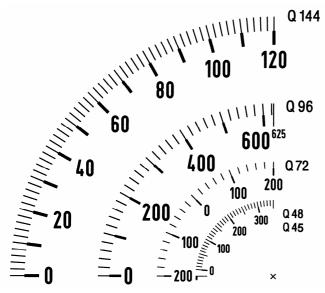
# **MEASURING RANGE:**

A		40	
Am	ш	ale	13:

Ammeters:							1)		1)								
Measuring range (μA)							<b>40</b> <sup>1)</sup>	<b>60</b> <sup>1)</sup>		100		150	250		400		600
Internal resistance (Ω)	BQ0107-0307						5650	4	710	220	50	1930	9	990	35	0	150
` '	BQ0407, BQ0507						3820	2750		200	50	1050	1050		405		177
Measuring range (mA)										1	1,5	2,5	4	5	6	10	4-20
Internal resistance (Ω)	BQ0107-0307									65	25	10,8	5,9	4,3	3,6	2,6	<b>75</b> <sup>5)</sup>
	BQ0407, BQ0507	7								69	30	12,5	6,5	5	4,1	3	<b>75</b> <sup>5)</sup>
Measuring range (mA)							15	20	25	40	50	60	100	150	250	400	600
Voltage drop (mV)												60mV	7				
Measuring range (A)		1	1,5	2,5	4	5	6	10	15	20	25	<b>40</b> <sup>2)</sup>	<b>60</b> <sup>2)</sup>	100 <sup>2)</sup>	60	)mV,	5mA <sup>3)</sup>
Voltage drop (mV)							60mV										
Voltmeters:																	
Measuring range (mV)							100 150 250 400			400	60	0					
Measuring range (V)		1	1,5	2,5	4	6	10	15	25	40	60	100	150	250	400	500	600
Sensitivity									1	kΩ/V							

<sup>1)</sup> For horizontal mounting only

# **SCALE**




Picture 2: Drawing of scale: BQ0107, BQ0207, BQ0307, BQ0407, BQ0507 (voltmeters, ammeters)

# **EXCHANGING OF SCALES**

Press the cover, on top of the instrument, in the direction of the arrow and extract the scale with a suitable tool. After exchanging the scale, carefully close the opening with the

The instrument must be disconnected during the dial exchange procedure.



Picture 3: Exchanging of scales



Picture 4: Exchanging of scales

<sup>&</sup>lt;sup>2)</sup> Measuring ranges above 60 A, (25 A at BQ0407) with separate shunt only <sup>3)</sup> For connection to separate shunt, calibrated to 0,035  $\Omega$  connection wire resistance

<sup>&</sup>lt;sup>5)</sup> Electrical suppressed zero

#### **ORDERING DATA:**

- Instrument type,
- Measuring range and scale.

#### **ORDERING EXAMPLE:**

- BQ0207 voltmeter, 150 V, 0 ... 150 V scale
- BQ0207 milliammeter, 10 mA, 0 ... 10 mA scale
- BQ0207 ammeter, 60 mV, for connection to separate 1500 A/60 mV shunt, 0 ... 1500 A scale
- BQ0207 ammeter, 0 ... 10 mA, for connection to temperature transducer 0 ... 100 °C scale.

For ordering scales the same data as in case of ordering the instrument must be state.

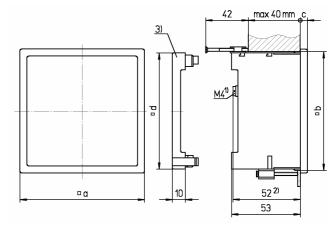
- Scale for BQ0207 voltmeter, 150 V, 0 ... 150 V scale
- Scale for BQ0207 milliammeter, 10 mA, 0 ... 10 mA scale
- Scale for BQ0207 ammeter, 60 mV, for connection to separate 1500 A/60mV shunt, 0 ... 1500 A scale
- Scale for BQ0207 ammeter, 0 ... 10 mA, for connection to temperature transducer 0 ... 100 °C scale

On special demand a protective cover against live parts is provided. When ordering "ship's version" it is necessary to state beside the main dates still "ship's version" and a capital letter L at the end of the type designation.

Examples for ship's version order:

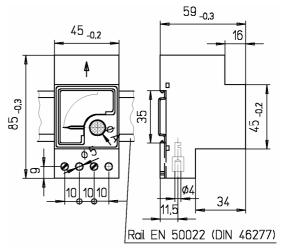
 Voltmeter, ship's version, BQ0207 L, 150 V, scale 0 ... 150 V.

# **DIMENSIONAL DRAWINGS:**



Picture 5: Dimensional drawing BQ0107, BQ0207, BQ0307 and BQ0407 (all dimensions are in mm)

- 1) Range 15 to 40 A M6
- 2) Range 15 to 40 A 59 mm
- 3) Protective cover (on special request)



Picture 6: Dimensional drawing BQ0507 (all dimensions are in mm)

Туре		BQ0107	BQ0207	BQ0307	BQ0407	BQ0507		
Bezel (mm)	□ a	144	96	72	48	45		
Panel cut-out (mm)	□ b	138+1,0	92+0,8	68+0,8	45 <sup>+0,6</sup>	1		
Bezel height (mm)	с	8,0	5,5	5,5	5,0	-		
Protect cover (mm)	□ d	90	90	66,5	42,5	1		
Scales length (mm)		135	92	62	41	41		
Weight approx. (kg)		0,4	0,2	0,18	0,14	0,14		

Table 1: Dimensions and weight



Ljubljanska c. 24a SI-4000 Kranj Slovenia

tel.: +386 4 237 21 40 fax: +386 4 237 21 29 e-mail: info@iskra-mis.si

www.iskra-mis.si





